

Contents

Report Parameters	1
Economy Overview	2
Historic & Projected Trends	4
Population Characteristics	8
ndustry Characteristics	9
Business Characteristics	14
Workforce Characteristics	16
n-Demand Skills	22



Report Parameters

1 County

46135 Yankton County, SD

Class of Worker

QCEW Employees, Non-QCEW Employees, and Self-Employed

The information in this report pertains to the chosen geographical area.



Economy Overview

23,556

Population (2022)

Population grew by 865 over the last 5 years and is projected to grow by 944 over the next 5 years.

14,205

Total Regional Employment

Jobs grew by 149 over the last 5 years and are projected to grow by 449 over the next 5 years.

\$67.1K

Median Household Income (2021)

Median household income is \$2.0K below the national median household income of \$69.0K.

Takeaways

- As of 2022 the region's population increased by 3.8% since 2017, growing by 865. Population is expected to increase by 4.0% between 2022 and 2027, adding 944.
- From 2017 to 2022, jobs increased by 1.1% in Yankton County, SD from 14,057 to 14,205. This change fell short of the national growth rate of 3.8% by 2.7%. As the number of jobs increased, the labor force participation rate decreased from 67.1% to 65.3% between 2017 and 2022.
- Concerning educational attainment, **15.9% of Yankton County, SD residents possess a Bachelor's Degree** (4.9% below the national average), and **11.8% hold an Associate's Degree** (3.0% above the national average).
- The top three industries in 2022 are Restaurants and Other Eating Places, General Medical and Surgical Hospitals, and Agriculture, Construction, and Mining Machinery Manufacturing.

	Population (2023)	Labor Force (Apr 2023)	Jobs (2022)	Cost of Living	GRP	Imports	Exports
Region	23,763	11,871	14,205	101.0	\$1.85B	\$2.54B	\$3.14B
Sioux City, IA-NE-SD	153,394	80,542	83,425	103.1	\$10.86B	\$14.85B	\$16.22B
Yankton, SD	23,763	11,871	14,205	101.0	\$1.85B	\$2.54B	\$3.14B
Norfolk, NE	48,990	27,616	28,545	101.0	\$3.75B	\$4.87B	\$5.53B

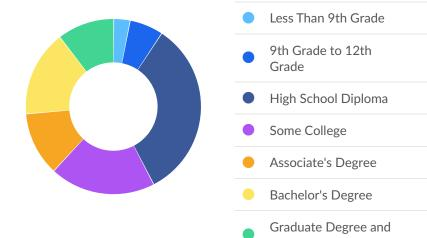


Apr 2023 Labor Force Breakdown



Educational Attainment

Concerning educational attainment, 15.9% of Yankton County, SD residents possess a Bachelor's Degree (4.9% below the national average), and 11.8% hold an Associate's Degree (3.0% above the national average).



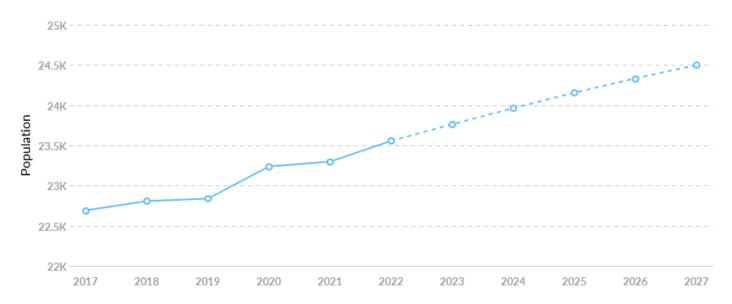
	% of Population	Population
Less Than 9th Grade	3.0%	499
9th Grade to 12th Grade	6.2%	1,024
High School Diploma	33.1%	5,460
Some College	19.5%	3,220
Associate's Degree	11.8%	1,945
Bachelor's Degree	15.9%	2,623
Graduate Degree and Higher	10.5%	1,736



Historic & Projected Trends

Population Trends

As of 2022 the region's population increased by 3.8% since 2017, growing by 865. Population is expected to increase by 4.0% between 2022 and 2027, adding 944.

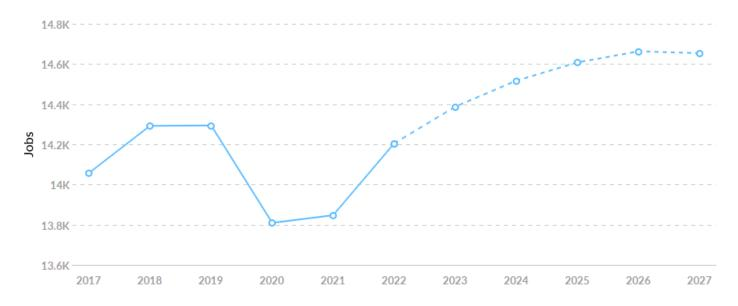


Timeframe	Population
2017	22,691
2018	22,807
2019	22,837
2020	23,238
2021	23,297
2022	23,556
2023	23,763
2024	23,963
2025	24,156
2026	24,334
2027	24,500



Job Trends

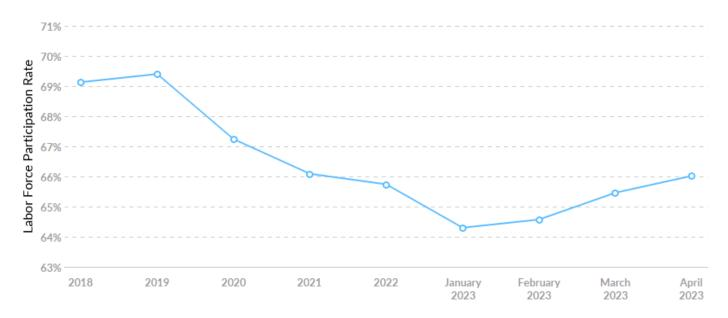
From 2017 to 2022, jobs increased by 1.1% in Yankton County, SD from 14,057 to 14,205. This change fell short of the national growth rate of 3.8% by 2.7%.



Timeframe	Jobs
2017	14,057
2018	14,292
2019	14,294
2020	13,809
2021	13,847
2022	14,205
2023	14,388
2024	14,517
2025	14,608
2026	14,663
2027	14,654



Labor Force Participation Rate Trends

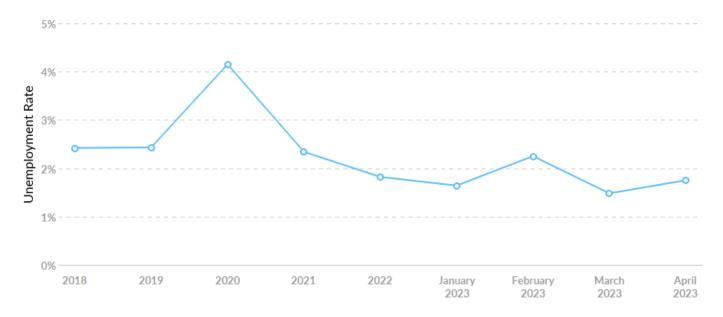


Timeframe	Labor Force Participation Rate
2018	69.13%
2019	69.40%
2020	67.24%
2021	66.09%
2022	65.74%
January 2023	64.30%
February 2023	64.57%
March 2023	65.46%
April 2023	66.02%



Unemployment Rate Trends

Yankton County, SD had an April 2023 unemployment rate of 1.75%, decreasing from 2.42% 5 years before.



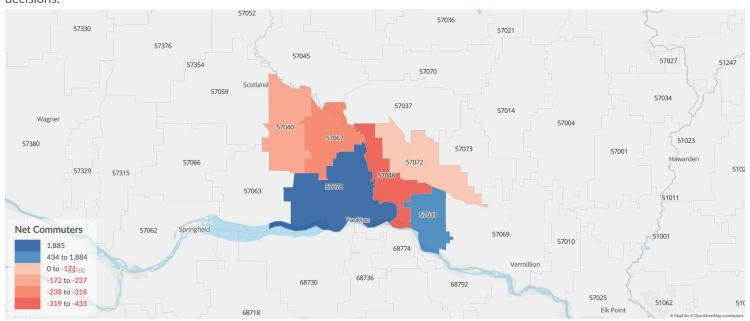
Timeframe	Unemployment Rate
2018	2.42%
2019	2.43%
2020	4.15%
2021	2.34%
2022	1.82%
January 2023	1.64%
February 2023	2.25%
March 2023	1.48%
April 2023	1.75%



Population Characteristics

Place of Work vs Place of Residence

Understanding where talent in Yankton County, SD currently works compared to where talent lives can help you optimize site decisions.

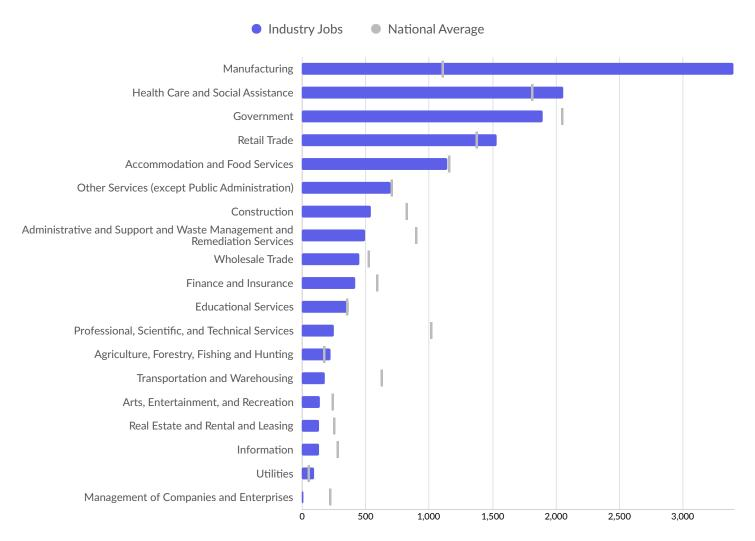


Where Talent Works			Where Talent Lives		
ZIP	Name	2022 Employment	ZIP	Name	2022 Workers
57078	Yankton, SD (in Yankton	12,873	57078	Yankton, SD (in Yankton	10,989
57031	Gayville, SD (in Yankton	881	57031	Gayville, SD (in Yankton	447
57072	Volin, SD (in Yankton co	205	57046	Mission Hill, SD (in Yank	419
57046	Mission Hill, SD (in Yank	100	57072	Volin, SD (in Yankton co	346
57040	Lesterville, SD (in Yankt	76	57067	Utica, SD (in Yankton co	308



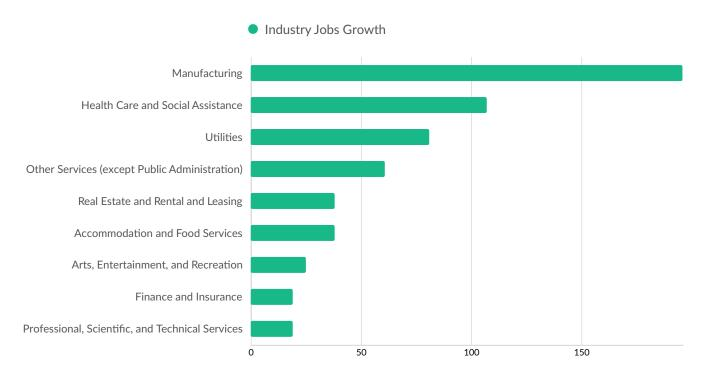
Industry Characteristics

Largest Industries



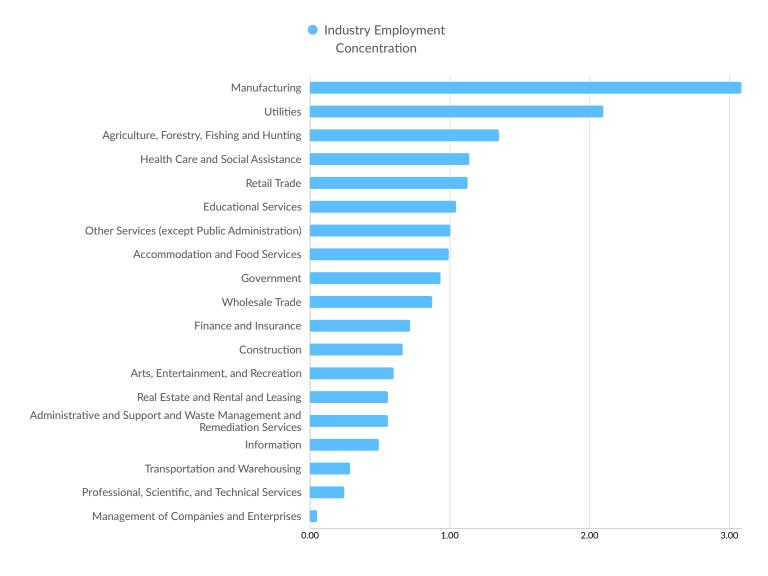


Top Growing Industries



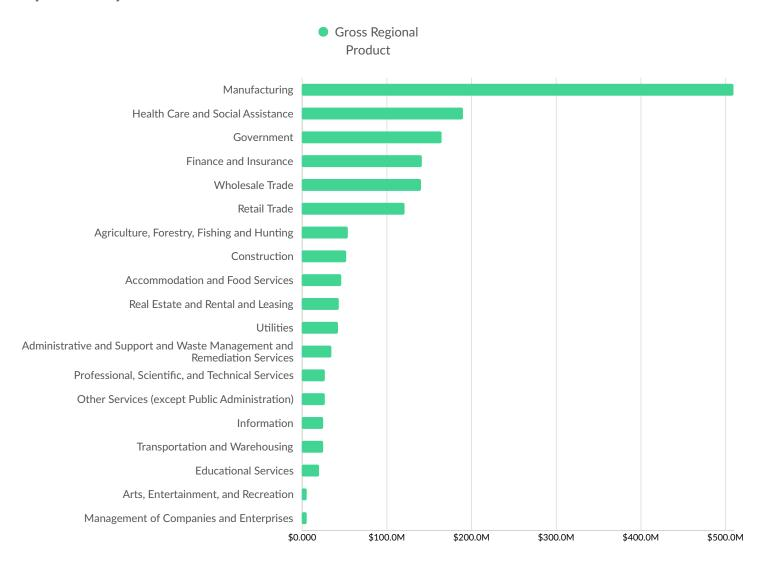


Top Industry Employment Concentration



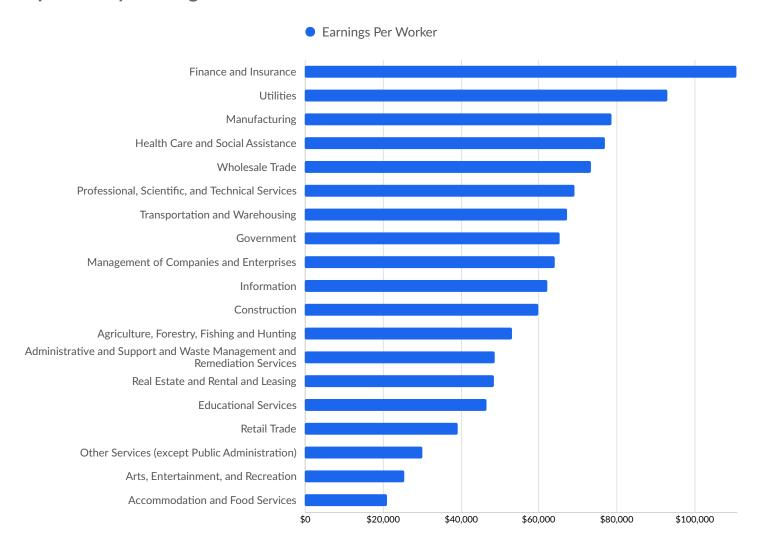


Top Industry GRP





Top Industry Earnings





Business Characteristics

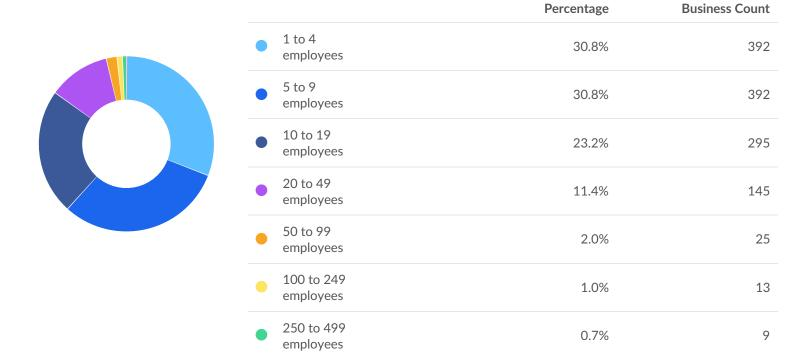
1,570 Companies Employ Your Workers

Online profiles for your workers mention 1,570 companies as employers, with the top 10 appearing below. In the last 12 months, 282 companies in Yankton County, SD posted job postings, with the top 10 appearing below.

Top Companies	Profiles	Top Companies Posting	Unique Postings
Avera Health	189	Kolberg-Pioneer	380
Yankton School District 63-3	77	Avera Health	258
Mount Marty College	72	Hy-Vee	151
Kolberg-Pioneer	67	Astec Industries	116
University of South Dakota	65	American Foods Group	82
Vishay Intertechnology	57	Hydro	76
Shur Co	41	Norsk Hydro Asa	60
Yankton Medical Clinic P.C	40	First National Bank	55
First Dakota National Bank	39	United States Postal Service	52
First National Bank Of Omaha	37	Parker Hannifin	50



Business Size



^{*}Business Data by DatabaseUSA.com is third-party data provided by Lightcast to its customers as a convenience, and Lightcast does not endorse or warrant its accuracy or consistency with other published Lightcast data. In most cases, the Business Count will not match total companies with profiles on the summary tab.

0.1%

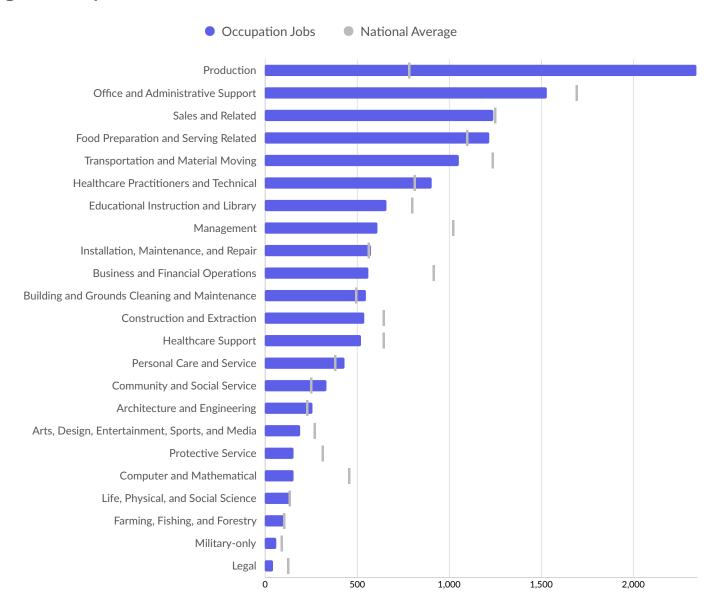
500+ employees

1



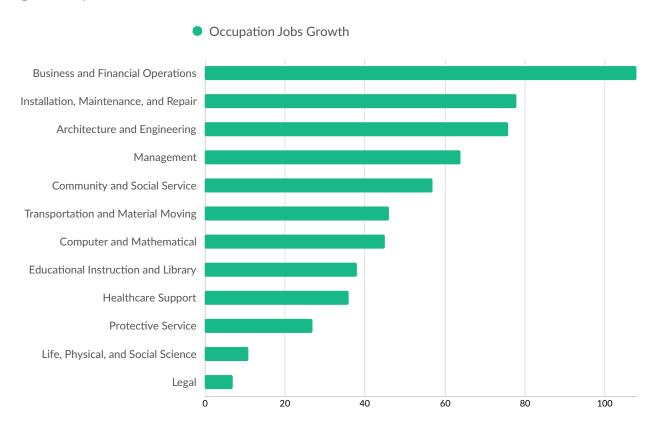
Workforce Characteristics

Largest Occupations





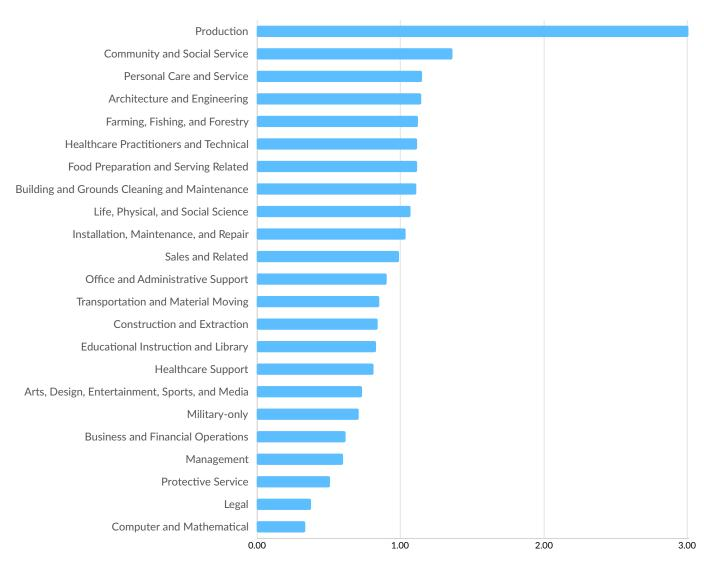
Top Growing Occupations





Top Occupation Employment Concentration

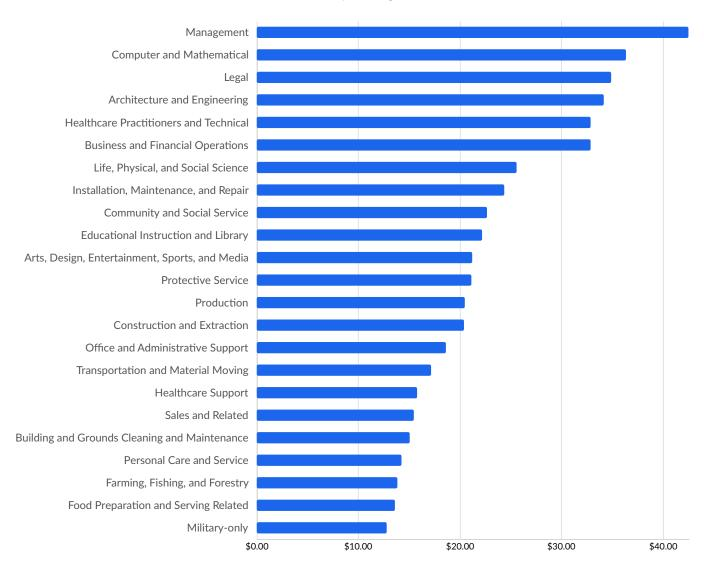
Occupation Employment Concentration



Lightcast

Top Occupation Earnings

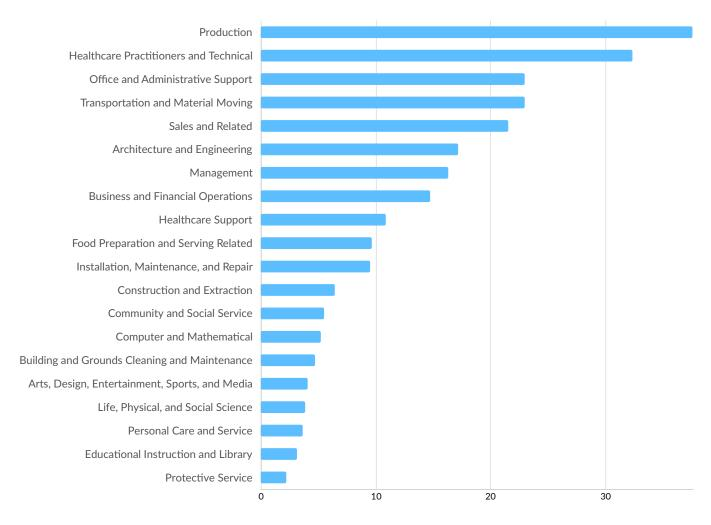






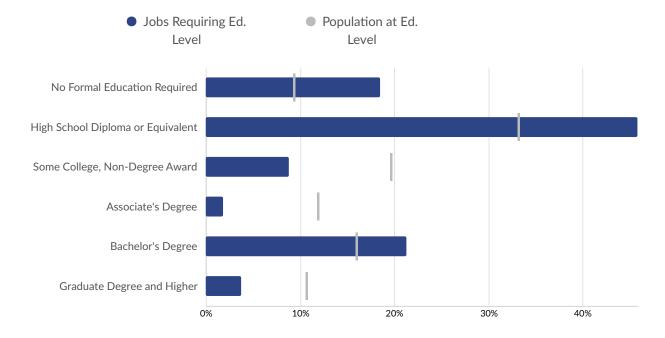
Top Posted Occupations







Underemployment





In-Demand Skills

